OIDOJATACO

SRF SERIES

Slot sensor

CONTROLS

YELLOW LED ON – object presence YELLOW LED OFF – object absent

SENSITIVITY TRIMMER

This trimmer can be used to adjust sensitivity of the sensor.

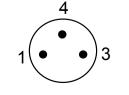
N.O. / N.C. TRIMMER - OUTPUT

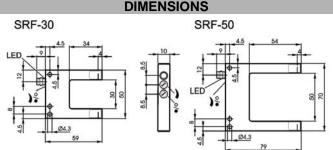
This trimmer can be used to adjust the output status.

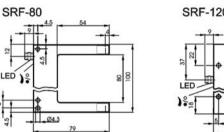
<u>WARNING</u>: The trimmer rotation is limited to 270° by a mechanical stop. Do not apply excessive torque when adjusting.

CONNECTIONS

M8 connector







SRF-120

TECHNICAL DATA

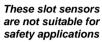
	SRF-30	SRF-50	SRF-80	SRF-120	
Power supply:	1(10 30 VDC; reverse polarity protected			
Ripple:		2 Vpp max.			
Current consumption		35mA max.			
(output current excluded):					
Outputs:		PNP or NPN / N.O. / N.C. selectable			
Output current:	20	200 mA max. with short-circuit protection			
Output saturation voltage:		3 V max. PNP / 2.5 V max. NPN			
Response time:		333 μs			
Switching frequency:		1500 Hz			
Hysteresis:	≤ 0.1 mm	≤ 0.15 mm	≤ 0.2	2 mm	
Resolution:	0.3 mm	0.5	mm	0.8 mm	
Repeatability:	0.02 mm	0.04 mm	0.06 mm	0.08 mm	
Humidity:		35 85% rH non condensing			
Indicators:		YELLOW LED			
Setting:	se	sensitivity trimmer and N.O./N.C. trimmer			
Operating temperature:		-10 60°C			
Storage temperature:		-20 70°C			
Dielectric strength:	500 Va	500 Vac 1 min., between electronics and housing			
Insulating resistance:	>20 MG	>20 M Ω 500 Vdc, between electronics and housing			
Emission type:		LED RED 640 nm			
Ambient light rejection:		5 kLux			
Vibration:	0.5 mm a	0.5 mm amplitude, 10 55 Hz frequency, for every axis (EN60068-2-6)			
Shock resistance:	11 ms (11 ms (30 G) 6 shock for every axis (EN60068-2-27)			
Slot width:	30 mm	50 mm	80 mm	120 mm	
Housing:		GDZn			
Lenses:		Glass			
Protection class:		IP67			
Connections:		M8 3 pole connector			
Weight:	36 g.	54 g.	77 g.	118 g.	

SETTING

Sensor setting

- 1) Place the object to read in the sensor slot using the reference marks on the tip for alignment.
- 2) Turn the sensitivity with the trimmer in order to obtain the correct reading of the object.







The sensors are NOT safety devices, and so MUST NOT be used in the safety control of the machines where installed.

Datalogic S.r.l.

Via S. Vitalino 13 - 40012 Calderara di Reno - Italy Tel: +39 051 3147011 - Fax: +39 051 3147205 - www.datalogic.com

Helpful links at www.datalogic.com: Contact Us, Terms and Conditions, Support.

The warranty period for this product is 36 months. See General Terms and Conditions of Sales for further details.

Under current Italian and European laws, Datalogic is not obliged to take care of product disposal at the end of its life. Datalogic recommends disposing of the product in compliance with local laws or contacting authorised waste collection centres.

© 2008 - 2017 Datalogic S.p.A. and/or its affiliates • ALL RIGHTS RESERVED. • Without limiting the rights under copyright, no part of this documentation may be reproduced, stored in or introduced into a retrieval system, or transmitted in any form or by any means, or for any purpose, without the express written permission of Datalogic S.p.A. and/or its affiliates. Datalogic and the Datalogic logo are registered trademarks of Datalogic S.p.A. in many countries, including the U.S.A. and the E.U. All other trademarks and brands are property of their respective owners. Datalogic reserves the right to make modifications and improvements without prior notification.